

ASX ANNOUNCEMENT

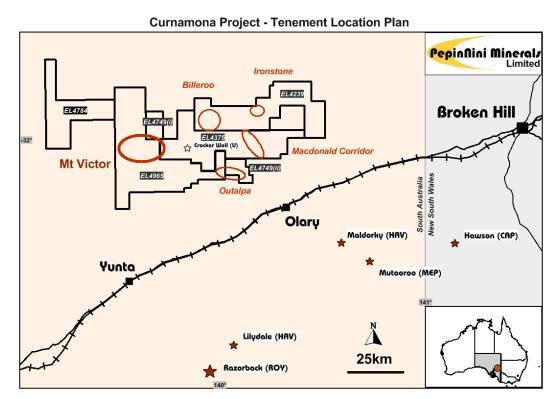
28 August 2013

Davis Tube Recovery Results Braemar Iron Formation 'Mt Victor' Project - Curnamona

- Initial Davis Tube Recovery (DTR) results from representative RC drill intervals from the recent Mt Victor Project drilling are highly encouraging.
- DTR concentrates average 64.3% Fe from a mass recovery of 23.5%, with very low levels of alumina, phosphorous and sulphur in concentrates

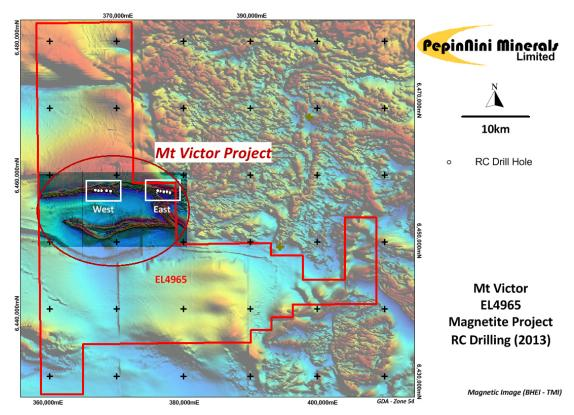
Further to our previous ASX release of 17th June 2013 announcing assay results from RC drilling across part of the Braemar Iron Formation within the Mt Victor Project, PepinNini is pleased to advise that initial Davis Tube Recovery (DTR) test work on samples from the drilling is complete and results have now been received.

The Mt Victor Project forms part of the Sinosteel PepinNini Joint Venture Alliance in which PepinNini holds a 40% interest. Sinosteel PepinNini Curnamona Management Pty Ltd (SPCM) manages the joint venture on behalf of the partners. The Joint Venture has commenced the investigation of the iron ore potential of the Braemar Iron Formation to assess the prospect for a significant magnetite deposit at Mt Victor given there is an enormous strike length of the iron ore formation within the granted tenement area.

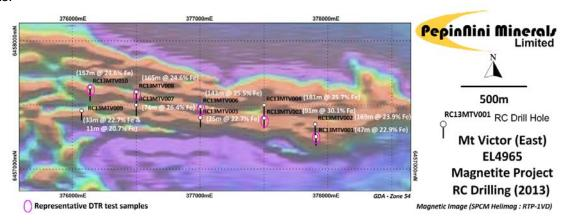


1

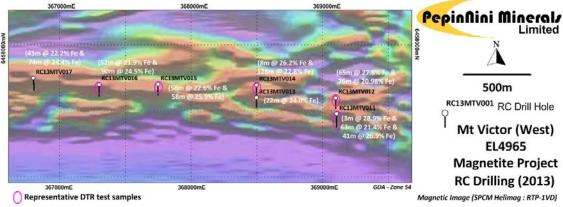
Pepinnini



During May 2013 SPCM completed a drilling program of 17 reverse circulation drill holes to assess the potential magnitude and metallurgical characteristics of the magnetite resource over approximately 4.3 kilometres strike length of the Braemar Iron Formation at the Mt Victor East and Mt Victor West prospect areas. Drilling results indicate consistent thicknesses down hole of greater than 150 metres in both tested areas.



Drill Hole location Diagram - Mt Victor East Prospect



Drill Hole location Diagram – Mt Victor West Prospect



Seventeen representative composite samples were selected from ten drill holes testing the Braemar Iron Formation and were processed using DTR methods to examine the beneficiation potential of the iron rich intersections. The samples produced DTR mass recoveries ranging from 13.75% to 41.4% with resultant concentrate grades ranging between 59.5% Fe to 67% Fe. Deleterious alumina, phosphorous and sulphur content of the concentrates were very low. Further petrological work is underway to investigate silica values which average 8.9% Si0₂.

A summary of the results of the initial DTR test work undertaken by ALS laboratories is presented in Table 1.

	<u>Drill Hole Details</u>					Sample Interval			24 2002	DTR Concentrate Results							
Hole_No	MGA East	MGA North	Dip	Az	Total Depth (m)	From (m)	To (m)	Interval (m)	Head Grade Fe%	Mass Recovery %	Iron Recovery %	Fe %	sio, %	Al2O3 %	P %	s %	LOI % 1000°c
RC13MTV001	377908	6457254	-60°	172° (mag)	136	67	72	5	31.63	26.10	53.45	64.78	7.62	0.72	0.041	<0.001	-2.370
RC13MTV003	377502	6457399	-60°	172" (mag)	154	94	99	5	26.39	22.80	56.02	64.84	7.93	0.72	0.031	<0.001	-2.640
RC13MTV006	377003	6457488	-60°	172° (mag)	202	66	71	5	28.62	13.75	31.99	66.59	6.40	0.48	0.018	<0.001	-2.890
						180	185	5	19.48	25.60	82.88	63.07	9.96	1.14	0.024	0.001	-2.880
RC13MTV008	376501	6457600	-60°	172° (mag)	202	108	113	5	31.67	15.25	30.98	64.33	8.77	0.76	0.031	<0.001	-2.690
						142	147	5	20.74	21.30	62.29	60.65	13.65	1.08	0.021	<0.001	-2.700
RC13MTV010	376139	6457639	-60°	172° (mag)	202	71	76	5	23.97	25.20	62.58	59.53	14.30	1.00	0.034	<0.001	-2.160
						104	109	5	33.67	24.20	46.42	64.58	8.72	0.67	0.023	<0.001	-2.730
RC13MTV011	369108	6457477	-60°	172° (mag)	202	131	136	5	23,35	24.40	68.60	65.65	7.33	0.63	0.011	<0.001	-2.850
						183	188	5	38.87	41.40	73.47	68.98	3.52	0.28	0.011	<0.001	-3.090
RC13MTV012	369101	6457599	-60°	172° (mag)	160	125	130	5	24.96	30.70	80.34	65.32	7.79	0.34	0.019	<0.001	-2.590
RC13MTV014	368499	6457698	-60°	172° (mag)	166	91	96	5	20.31	25.50	79.07	62.98	10.50	0.60	0.020	<0.001	-2.420
						99	104	5	22.85	26.70	76.00	65.04	8.18	0.52	0.021	<0.001	-2.720
						152	157	5	17.93	23.50	83.92	64.03	9.46	0.62	0.012	<0.001	-2.750
RC13MTV015	367749	6457702	-60°	172* (mag)	160	122	127	5	32.83	17.10	33.66	64.62	8.49	0.51	0.029	<0.001	-2.460
					[Duplicate]	122	127	5	32.59	16.85	33.85	65.47	7.75	0.42	0.023	<0.001	-2.690
RC13MTV016	367300	6457701	-60°	172° (mag)	172	84	89	5	24.51	19.90	50.69	62.43	11.10	0.51	0.020	<0.001	-2.150
AVERAGE									26.73	23.54	59.19	64.29	8.91	0.65	0.02	0.00	-2.63

Sample grind @ 45 µm (due to fine nature of original percussion chip sample)

Metre intervals are down hole depths (not true width)

Datum GDA zone 54

Table 1: Mt Victor Project - Davis Tube Recovery Results

The information in this report that relates to Exploration Results is based on information compiled by Phil Clifford BSc MAuslMM. Phil Clifford is the Technical Director of PepinNini Minerals Limited and has sufficient experience which is relevant to the style of mineralisation and type of deposit under consideration to qualify as a Competent Person as defined in the 2004 edition of the "Australasian Code for Reporting of Exploration Results, Mineral Resources and Ore Reserves". Phil Clifford consents to the inclusion in the report of the matters based on his information in the form and context in which it appears.

For further information please contact:

Rebecca Holland-Kennedy Managing Director, PepinNini Minerals Limited Phone: +61 (0)8 8218 5000

Note: Additional information on PepinNini Minerals Limited can be found on the website:

www.pepinnini.com.au

NB